

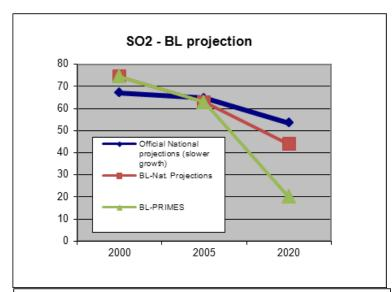
### Croatia

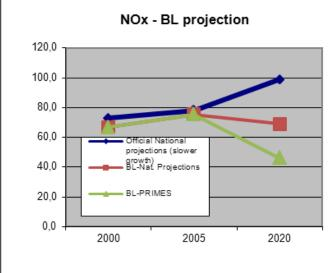
Working paper
TFIAM meeting, Oslo 17-18 May 2011

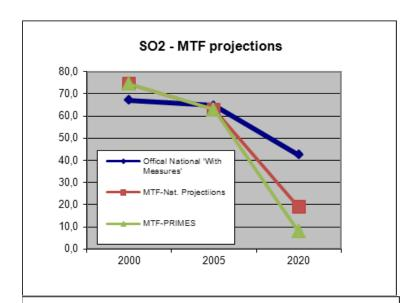
## Projection basis

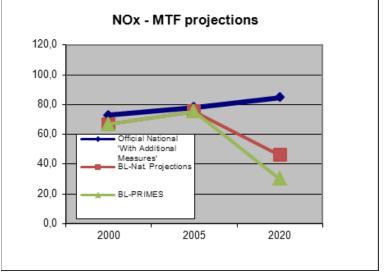
- Official national projections, 2009
  - Reference: Program for gradually reduction of emission of curtain pollutants in the Republic of Croatia, for the period till the end of 2010, with emission projections for the period 2010 till 2020 (O.g. 152/09)
  - BAU2 scenario with economy crisis, with higher recovery from year 2011
  - With measure scenario (SO2, NOx, NMVOC, NH3, PM2,5)
  - With additional measures (NOx, NMVOC, NH3, PM2,5)
- GAINS projections for target setting, 2011
  - Reference: CIAM/IIASA Report Version 2.1 March 31, 2011
  - BL National Projections
  - BL Primes
  - MTF National Projections
  - MTF Primes

# SO2 and NOx projections

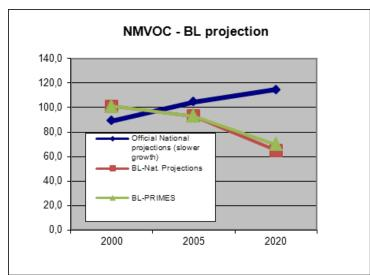


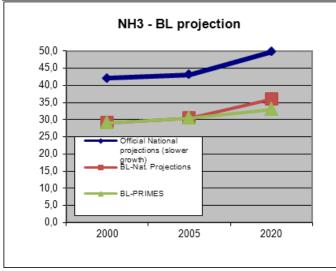


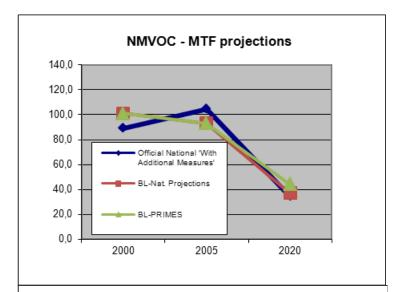


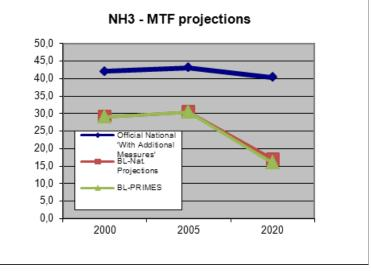


### **NVOC** and NH3









#### Conclusion

- •Great differences between national projections and GAINS ambition target projections in 2020 (for SO2, NOx and NH3)
- Difference in historical inventory (national vs. GAINS)
  - SO2 and NOx small
  - NVOC not great difference
  - NH3 great (reasons have been identified but not resolved)
- Further analysis of attainability is necessary
- •PM2,5 to be included in analysis